Be the teacher! S These fun activities help you learn. After you learn, teach your parents or a brother or sister about what you learned. You can also email me (Ms. Houtz) or your teacher to show off what you've learned.

Utah Online (see the Library webpage or in your STUDENT APPLICATIONS folder. Go to **World Book Online**. Choose **Kids (balloon).**

	📄 Support Materials 📗 Quick Reference Online 🤹 Online Library Classroom Activities	
Utah's Online Library		
Reference Collection		
CultureGrams Ciencias en Espanol Ciencia Science Online	Gale Kids InfoBits Elementary School Gale In Context Middle School Gale Reference Collection	
Digital Science Online EBSC0: Elementary Schools	Gale Reference Collection High School CarningExpress Library	
EBSCO: Middle Schools	X NoodleTools	
EBSCO: High Schools	Soundzabound	
EBSCO: Educators	 World Book Online World Book: Enciclopedia Estudiantil Hallazgos 	
Utah Resources	General Resources	
Counties of Utah	ALA Notable Children's Digital Media 2019	
Deseret News	Dictionary / Thesaurus	
The Salt Lake Tribune	DocsTeach	
The Salt Lake Tribune's Photo Archives	Library of Congress	
UtahFutures	Mountain West Digital Library	
Callister_David.png ^ 📓 IMG_6427.JPG ^		S

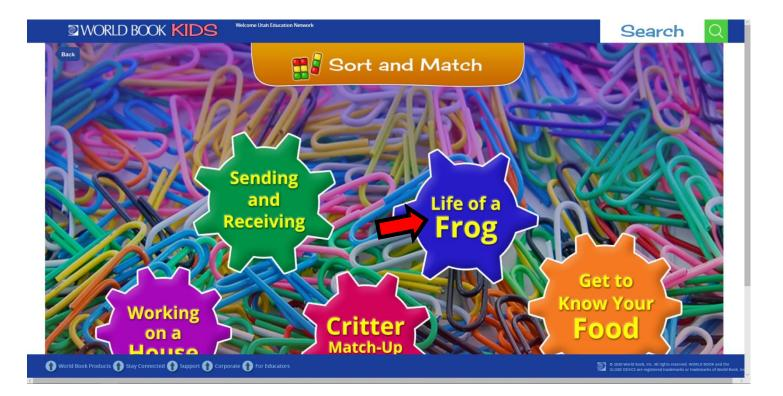
https://www.worldbookonline.com/kids/home



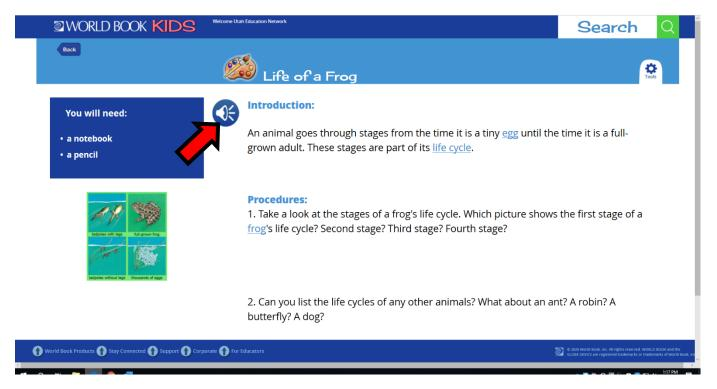


Try any of the activities.






Want reading help? Click on the reader...



MAKE SURE YOUR COMPUTER'S VOLUME IS ON!

Scroll down and you will find the answers. Don't peek.

Be a smarty. Tell your parents something you learned. Even better, challenge them to ask a question about what you learned. **BE THE TEACHER!**



(Did you pick up your packet from your teacher the week of March 17? I put **Smarties** in there.

Will eating Smarties make you smarter? You know it!!! Only learning makes you smarter.)